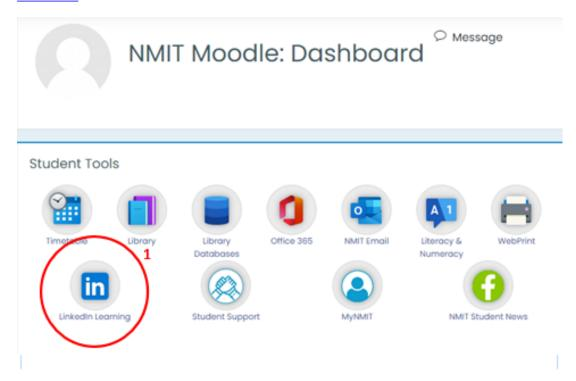
How to use LinkedIn Learning

helpdesk@nmit.ac.nz - 2022-12-06 - LinkedIn Learning


How to use LinkedIn Learning

1. Use a NMIT PC or your personal device for login to MMIT Moodle and click on the icon below




2. Select "Continue without LinkedIn" recommended method


(You also can <u>connect your personal LinkedIn account</u>, or create and connect if you don't have one, but this is optional)



3. Select "Don't connect my account"



4. Follow through the next few steps as bellow ** Please pick the topics as you like



Welcome to LinkedIn Learning

Before we get started, tell us a bit about yourself to help us personalize your learning experience

Sounds good







You're all set!

We'll show you recommendations based on your choices.

Happy learning!



Start learning

6